GILBERT PLANER EQUIPMENT


MARKET-DRIVEN AMAZING RESULTS

TRUST THE PLANER EXPERTS

GILBERT'S LINE OF PLANERS: THE RIGHT MACHINE FOR YOUR MILL


GILBERT HIGH SPEED PLANER

- Eight feed rolls
- Feed speeds up to 4000 ft/min (1200 m/min)
- 300 lugs/minute and more
- 16 in (400 mm) cutting circle cutterheads, up to 42 knives
- Fastest planer in the world!



GILBERT 6 ROLL PLANER


- Six feed rolls
- Feed speeds up to 3000 ft/min (900 m/min)
- Up to 240 lugs/min
- 14 in (350 mm) cutting circle cutterheads, up to 36 knives
- Compact design; fits well in existing layout



GILBERT S-SERIES PLANER


- Smaller design for slower speeds and diversified value added wood products like moulding, remanufacturing, finger jointing, cedar, pine and rip saw operations
- Feed speeds from 300 up to 2000 ft/min (90 up to 600 m/min)
- Up to 150 lugs/min
- 11 in (275 mm) cutting circle cutterheads, up to 26 knives





GILBERT MOULDER PLANER

- Designed for all speeds and needs
- Extra cutterhead modules can be added to make all profile and special patterns
- Versatile and heavy duty machine for high quality results



FEATURES AND BENEFITS



PULL-THROUGH Technology

- Highest productivity
- Runs with a gap between each piece to prevent overlapping and breakage in the machine



SUPERIOR GRADE

Achieves premium lumber



EFFICIENCY

- 95% uptime and higher
- Most efficient planer performances



HEAVY-DUTY

 Designed for lumber from 1" x 3" (25 mm x 75 mm) up to 6" x 14" (152 mm x 356 mm) all in one machine





